



K-2 SAMPLE PAGES



Learn with our friends!





When you see me, I will help your teacher explain the exciting things you are expected to do.



When you do actions with me, you will learn how to write, draw, match words, read, and much more.



You and I will learn about matching words, listening, drawing, and other fun things in your lessons.



Follow me and I will show you new, exciting truths that will help you learn and understand what you study. Let's learn!



The Bible has stories about God's people.

You will learn about people from the New Testament in this LIFEPAC.

You will learn how God took care of them.

Objectives

Read these objectives. They will tell what you will be able to do when you have finished this LIFEPAC®.

- 1. I will know some stories from the New Testament.
- 2. I will know some men of the New Testament.
- 3. I will know some women of the New Testament.
- 4. I will know some children of the New Testament.

1. MEN OF THE NEW TESTAMENT

You will learn about Lazarus.

You will learn about Thomas.

You will learn about Stephen.

You will learn how God helped these men.

Lazarus

(John 11:1-44)

Mary and Martha were sisters.

Lazarus was their brother.

They were friends of Jesus.

Jesus would stay at their home.

They loved Jesus.

One day, Lazarus became very sick.

Mary and Martha were worried!

Jesus was in another town.



Mary asked Jesus to come to her house.

She wanted Jesus to heal her brother.

Lazarus died.

Mary and Martha were very sad.

They cried.

Jesus heard about Lazarus.

He went to Mary and Martha's house.

He saw many friends crying.

Jesus was very sad. Jesus wept.


Jesus went to where Lazarus was buried.


Jesus prayed to God.

He cried with a loud voice, "Lazarus come forth."

Lazarus came out. Lazarus was alive!

Jesus made Lazarus alive!





Each morning, many people get up and go to work. Some people work in offices in high-rise buildings in cities. Others work to protect people by having a job with fire or police departments. Farmers work milking cows or plowing fields. Still other adult workers care for people as doctors or nurses. Not all people work during the day. Factories may run during the day and at night. People are needed to work during all hours of the day and night. Many types of workers are needed in a community.





Write your answer.

1.17	Think of two or three other jobs that can be found in the area where you live. List these jobs.
1.18	Ask your parent or another adult about his or her job. You may also want to ask the person about the first paid job he or she ever had. Write two or three sentences about what you learned.
	Initial Date

1. PART ONE

R-Controlled Vowels

ar er ir or ur



Circle the words with r-controlled vowels.

are parts aren't grape together rockets store hurt corn church first try

Circle the r-controlled vowels.

			The state of the s	•		=	
ur	ar	ur	ir	er	or	er	ar
yoe's Grocery Store	ı					1	
or	ar	er	ur	or	ar	ir	er
		6	0			*	*
or	ur	ar	ir	er	or	ur	ar



Write ., ?, or !.

What is your name
Which pet will win
I have a pet
No, no, Blackie
Where did he go
Oh, look
When are you coming
Pet shows are fun



Choose a title and write a story.


A Big Surprise
Fun at the Farm
My Pet



Is this story true?
How do you know?
Could this story really happen?



Circle the one that does not belong.





Write or draw what comes next.

2 4 6 8 _____ 15 20 25 30 _____

A B C D _____

a e i o







Before you take the Self Test, study what you have read and done. The Self Test will check what you remember.

SELF TEST 4

Each answer = 1 point

Write the time on each clock.










Write A.M. or P.M.

I go to bed. _____ I eat my breakfast. _____

Write the fraction.









1 = ____ worms



Circle the one that does not belong.





















Write or draw what comes next.














40 50 60





Teacher Check

Initial Date



Animals Live in Different Places


God has put animals all over the world. Some animals, such as the camel, live in the desert. A camel (cam el) can go without water for a long time. Very little water is in the desert.

A polar (pol ar) bear lives where it is very cold. His white coat helps him to hide from danger.

Giraffes live where trees are tall.
Their long necks help them to reach
the leaves on these trees.

The giraffes like to eat the leaves.

Jungle snakes can hide in the leaves of the many trees in the jungle. The snakes are safe.



| Camels live in the desert.

God has placed animals where they can find food. God has put animals where

they can live safely. He has given people good minds. People must think of ways to make their homes better no matter where they live.





Look for the secret word.

Use these words to answer the questions.

	snake	nest	hole	S	camel	polar be	ear
12	a. What d	o chipmu homes?	ınks	a			
	b. What wanimal where the snow?	lives	b.				
	c. What a lives in t desert?	the	C				
	d. What is home a called?		d.				
	e. What a can hid the jung	e in		e			
	My secret v	word is _				·	

Animals Have Different Coverings

Not all animals have the same covering. Each covering helps that animal to survive.

Birds have feathers to help them fly. The feathers are light. Air moves past the feathers swiftly.

Snakes have scales to make it easy to bend. They move smoothly along the ground.



A turtle (tur tle) carries his shell with him. He pulls his legs under the shell when danger is near.


Other animals have thick fur to keep them warm in winter. A cat grows thick fur before the cold weather starts.



The elephant has a thick skin to help him. He is so big that he can't

hide easily. His tough skin must keep him safe.

God has given each animal a covering to help keep that animal safe.



| An elephant



Draw lines to match the words.

- **2.13** turtle ▶
- **2.14** bird ▶
- 2.15 elephant ▶
- **2.16** snake ▶
- **2.17** cat

- feathers
- shell
- **♦** fur
- ◆ tough skin





Before you take the Self Test, study what you have read and done. The Self Test will check what you remember.