

▶ **1st Grade |** Unit 4



# ADD TO 18, MONEY, MEASUREMENT

# MATH 104

	Introduction  1		
1.	Addition Facts to 18		2
2.	Skip Counting		<u>9</u>
	Even and Odd Numbers  11	- 10-	
3.	Numbers as Words		16
	Place Value  19	Self Test 3  23	
4.	Pennies and Dimes		24
	Self Test 4   28		
5.	Shapes and Measurements Self Test 5  34		29

LIFEPAC Test | Pull-out



804 N. 2nd Ave. E. Rock Rapids, IA 51246-1759

© MCMXCVII by Alpha Omega Publications, Inc. All rights reserved.

LIFEPAC is a registered trademark of Alpha Omega Publications, Inc.

All trademarks and/or service marks referenced in this material are the property of their respective owners. Alpha Omega Publications, Inc. makes no claim of ownership to any trademarks and/or service marks other than their own and their affiliates, and makes no claim of affiliation to any companies whose trademarks may be listed in this material, other than their own.

#### **Author:**

Carol Bauler, B.A.

#### **Editor:**

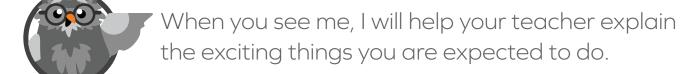
Alan Christopherson, M.S.

#### **Media Credits:**

Page 1: © wenchiawang, iStock, Thinkstock; 6: © kazberry, iStock, Thinkstock; 32: © Volha Hlinskaya, iStock, Thinkstock; © RobinOlimb, iStock, Thinkstock.

#### Learn with our friends!







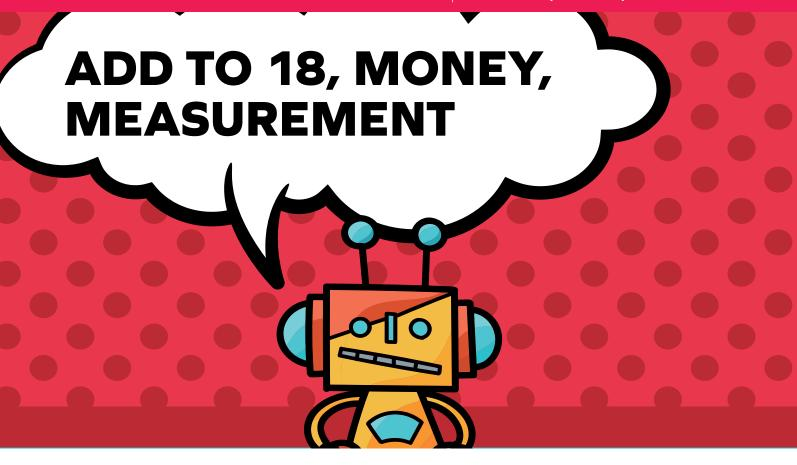
When you do actions with me, you will learn how to write, draw, match words, read, and much more.



You and I will learn about matching words, listening, drawing, and other fun things in your lessons.



Follow me and I will show you new, exciting truths that will help you learn and understand what you study. Let's learn!



### **Objectives**

Read these objectives. They will tell what you will be able to do when you have finished this LIFEPAC®.

- I can add to 18.
- I can skip count by 2's and 10's.
- I can learn about even and odd numbers.
- I can learn place value.
- 5. I can count pennies and dimes.
- I can measure objects and use a ruler. 6.
- I can recognize flat and solid shapes.

#### My name is

# 1. ADDITION FACTS TO 18

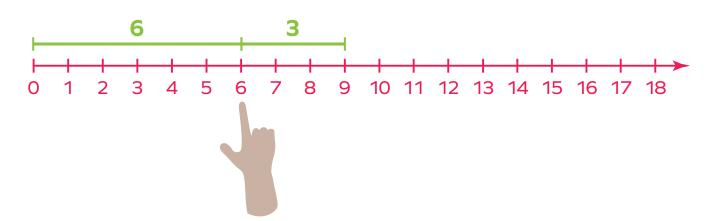


Count to 18 on the number line.



We can add on the number line.

We can add 6 + 3 = 9.



Count to 6 and put your finger on the 6.

Count 3 more.

We have counted to 9 on the number line.

We can say that 6 + 3 = 9.

We can find facts to 18 on the number line.



#### Add on the number line.





#### Put your finger on the 1 and ...

#### count 1 more.

We have counted to \_\_\_\_\_ on the number line.

We can say that  $1 + 1 = \underline{\hspace{1cm}}$ .

#### count 2 more.

We have counted to \_\_\_\_\_ on the number line.

We can say that  $1 + 2 = \underline{\hspace{1cm}}$ .

#### count 3 more.

We have counted to \_\_\_\_ on the number line.

We can say that  $1 + 3 = \underline{\hspace{1cm}}$ .

#### count 4 more.

We have counted to \_\_\_\_ on the number line.

We can say that  $1 + 4 = \underline{\hspace{1cm}}$ .



Use the number line for the facts.

Write the number in the  $\square$ .



## Listen and write.

Read the sto	ry.		Write and work.
<b>Read the stor</b> John had 8 m  Larry had 5 n	narbles.		Write and work.
John had 8 m	narbles. narbles.	marbles.	Write and work.
John had 8 m Larry had 5 n	narbles. narbles. y had	marbles.	Write and work.

Lisa counted 6 grasshoppers.

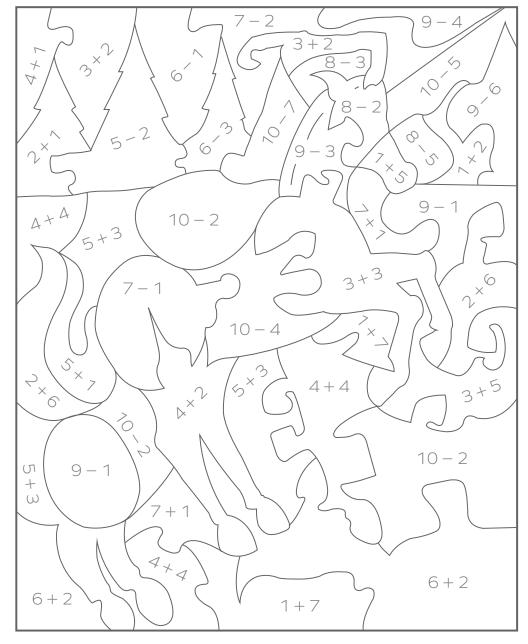
Together they counted \_\_\_\_\_ grasshoppers.



#### Add and subtract. Name your picture.

#### Color all facts that equal ...

- 3 green.
- **5** blue.
- 6 red.
- 8 brown.

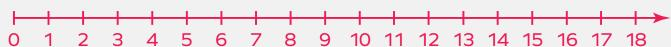




Before you take the Self Test, study what you have read and done. The Self Test will check what you remember.

#### **SELF TEST 1**

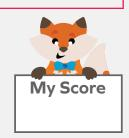
Each answer = 1 point




Write the answer in the  $\square$ .

Listen and write.









804 N. 2nd Ave. E. Rock Rapids, IA 51246-1759

800-622-3070 www.aop.com

