



1st Grade | Unit 1



YOU LEARN WITH YOUR EYES SCIENCE 101

Introduction |1

1.	You See Color		
- •	You Name Some Colors 3 You Group by Color 6	Colors Can Help You 8 Self Test 1 10	
2.	You See Shape		
_,	You Name Some Shapes 13 You Group by Shape 16	Shapes Can Help You 18 Self Test 2 20	
3.	You See Size		
	You Name Some Sizes 24 You Group by Size 27 Size Can Change 28	Size Can Help You 30 Self Test 3 32	
	LIFFPAC Test Pull-out		



804 N. 2nd Ave. E. Rock Rapids, IA 51246-1759

© MCMXCVI by Alpha Omega Publications, Inc. All rights reserved.

LIFEPAC is a registered trademark of Alpha Omega Publications, Inc.

All trademarks and/or service marks referenced in this material are the property of their respective owners. Alpha Omega Publications, Inc. makes no claim of ownership to any trademarks and/or service marks other than their own and their affiliates, and makes no claim of affiliation to any companies whose trademarks may be listed in this material, other than their own.

Author:

Phyllis A. MacDonald, M.Ed.

Editor:

Mary Ellen Quint, M.A.

Consulting Editor:

Harold Wengert, Ed.D.

Revision Editor:

Alan Christopherson, M.S.

Media Credits:

Page 1: © cosmaa, iStock, Thinkstock; **2:** © paul_june, iStock, Thinkstock; **13:** © PrettyVectors, iStock, Thinkstock.



Look around you.

You can see colors.

You can see shapes.

You can see sizes.

You use your eyes to see.

You learn with your eyes.

Objectives

Read these objectives. They will tell what you will be able to do when you have finished this LIFEPAC®.

- I can tell about some colors I see.
- I can tell about some shapes I see.
- I can tell about some sizes I see.

My name is

I will learn with my eyes.

1. YOU SEE COLOR



You Name Some Colors

How many colors do you know?




Circle the color of the picture.

	red	blue
	blue	green
1¢	pink	brown
	yellow	green
	orange	purple
	white	yellow



Color the picture.



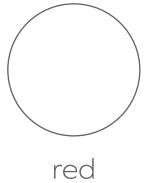



Read the sentence. Write the word.

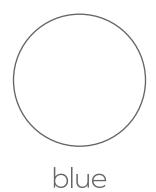
Thank you God, for the



Color the circles.









Color the flag.

blue

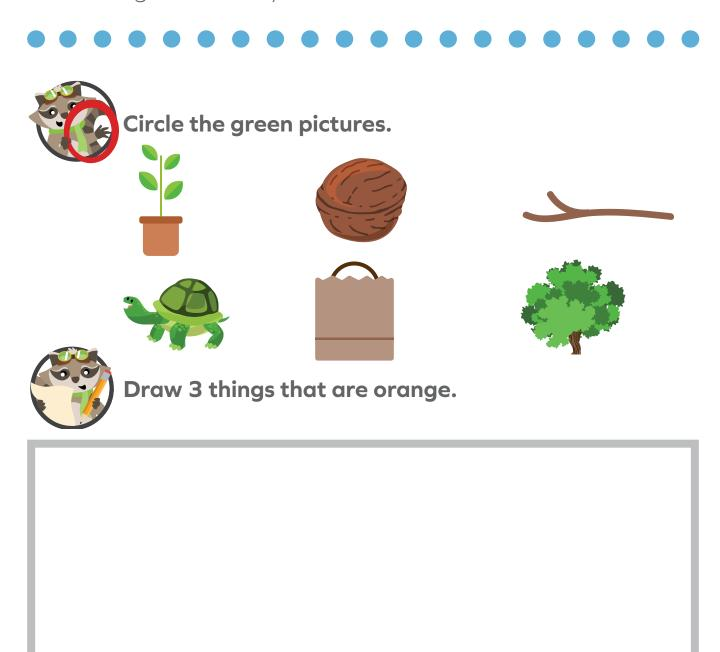
	red			
	white			
	red			
	white			
	red			
	white			
	red			
	white			
	red			
	white			
	red			
	white			
	red			

You Group by Color

Some things are all green.

Some things are all brown.

Some things have many colors.





Color the pictures.

Color the flower, hat, and crayon **pink**.

Color the candle, orange, and pencil orange.

Color the grapes, ribbon, and button **purple**.



Colors Can Help You

Colors can tell you many things.

Color the top circle red.

Color the bottom circle green.

Color the middle circle yellow.





Look at the bananas.
Circle the one you would eat.



green



yellow



brown



Write the color word for the banana you would eat.

What can you do with the other two?




Use your eyes.

Color the flowers and apples red.

Color the tree trunk, squirrels, and stump **brown**.

Color the leaves, bushes, and grass green.

Color the rest of the picture.



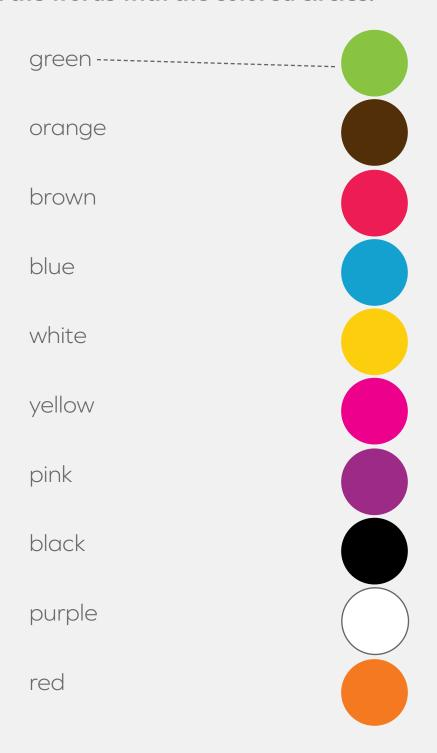


Before you take the Self Test, study what you have read and done. The Self Test will check what you remember.


SELF TEST 1

Each answer = 1 point

Match the words with the colored circles.




Circle the things that are yellow.




Circle the orange you should eat.











804 N. 2nd Ave. E. Rock Rapids, IA 51246-1759

800-622-3070 www.aop.com

